


Smarter Balanced Implementation Update

California School Board Association Delegate Assembly Meeting

May 16, 2015

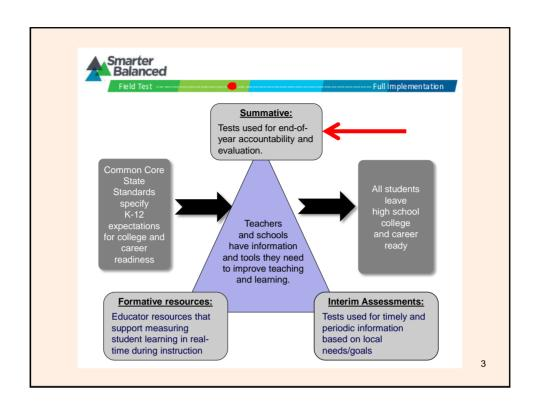
Mary Tribbey
Senior Assessment Fellow
mtribbey@cde.ca.gov


CALIFORNIA DEPARTMENT OF EDUCATION
Tom Torlakson, State Superintendent of Public Instruction



Topics


- Smarter Balanced Summative Assessment
 - Status of Spring 2015 administration
 - Electronic (preliminary) results
 - Paper reports and data files
- Interim Assessment Status and Resources
- Digital Library Status and Resources





Summative Test Administration

	Number
Local educational agencies where testing has begun:	1,594
Number of students that have started a summative assessment:	2,651,161
ELA summative assessments completed:	1,648,008
Mathematics summative assessments completed:	1,474,949
Highest number of test-takers logged on at one time:	311,000



Summative Test Results

Preliminary results available electronically from the Online Reporting System (ORS) include:

- · Student results
- · Aggregate results
- · Comparisons to school, district, state results

Individual Student Report (ISR) results (paper reports)

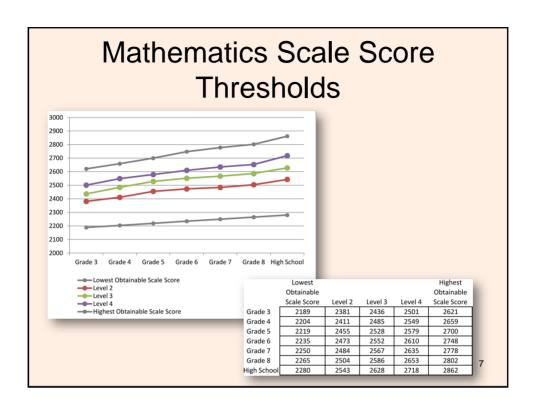
Electronic data file (as in the past)

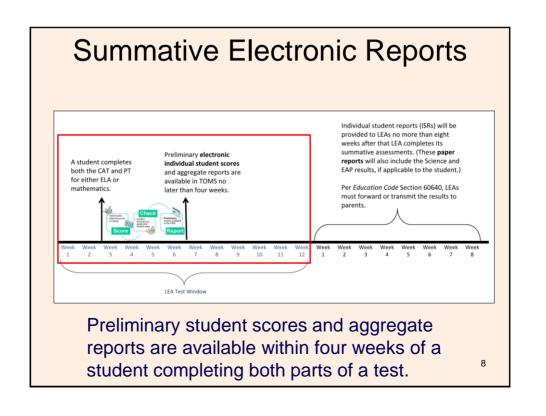
5

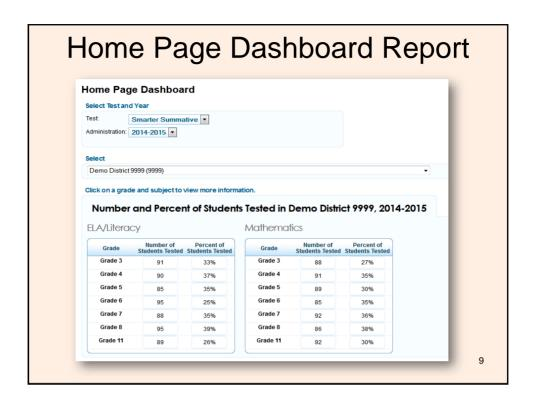


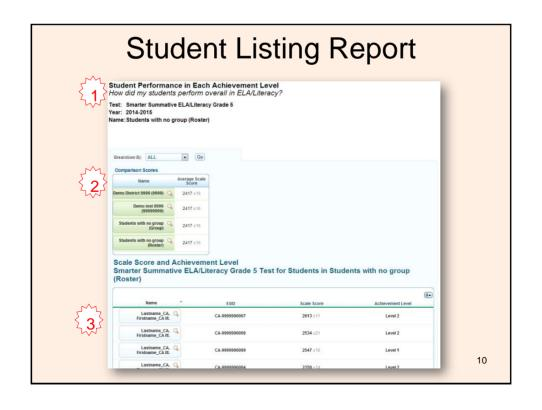
Summative Assessment Scores

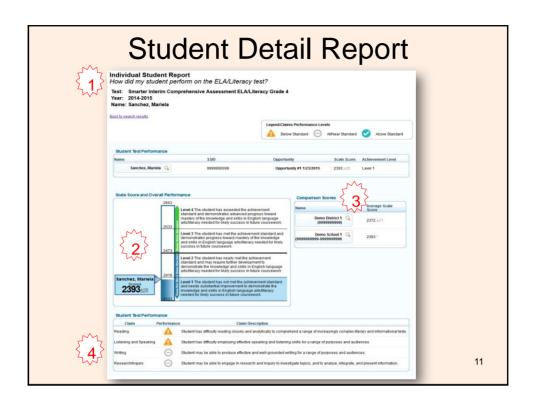
- Overall score on scale (approximately 2,000 to 3,000)
- Achievement levels
 - Level 1. Standard not met
 - Level 2. Standard nearly met
 - Level 3. Standard met
 - Level 4. Standard exceeded
- Claims
 - ∧ Below standard
















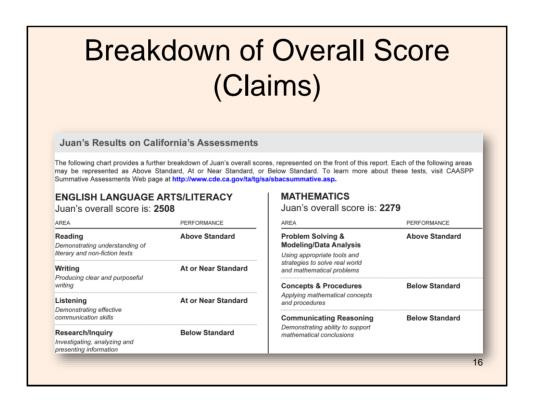
Important Reminder

The data available in the CAASPP ORS represents partial and preliminary results that are not appropriate for public release. As a real-time system, results will change as additional data is received and relevant appeals and rescores are processed. These changes may result in final scores being higher or lower than the preliminary results posted to this system. The California Department of Education (CDE) recommends that data from the ORS only be released publically following the state level release of assessment data that occurs in August.


Individual Student Reports and Data Files Individual student reports (ISRs) will be provided to LEAs no more than eight weeks after that LEA completes its summative assessments. (These paper Preliminary electronic A student completes reports will also include the Science and individual student scores EAP results, if applicable to the student.) both the CAT and PT and aggregate reports are for either ELA or available in TOMS no Per Education Code Section 60640, LEAs later than four weeks must forward or transmit the results to parents. LEA Test Window Paper reports for parents and data files available within eight weeks of the end of the 13 LEA's testing window.








Science CST, CMA, CAPA Juan's Results on California Standards Test SCIENCE Juan's score is 267 - Far Below Basic 267 Far Below Basic (150-267) Below Basic (150-267) State target for all students Juan's score of 267 is in the Far Below Basic level on California Standards Test for science. To meet federal test requirements, California administered the California Standards Test for science to all students in grades 5, 8, and 10. This test is cience to all students in grades 5, 8, and 10. This test is cience to all students on these standards are being developed. State target for all students






Important Reminder

Scores and achievement levels from the Smarter Balanced assessments cannot and should not be compared with data from the STAN


be compared with data from the STAR Program/CSTs.

- Different standards are being assessed.
- Different assessment methods are being used.
- Different levels of cognitive rigor are being assessed.



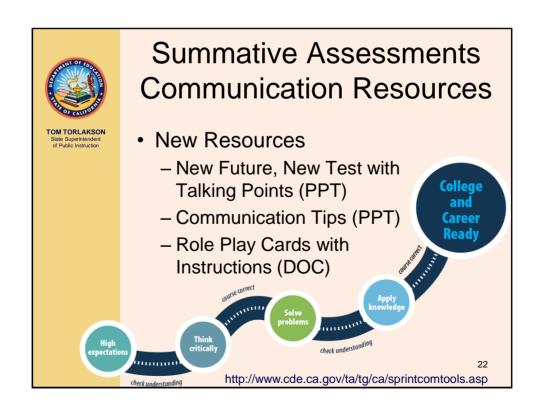
Public Reports

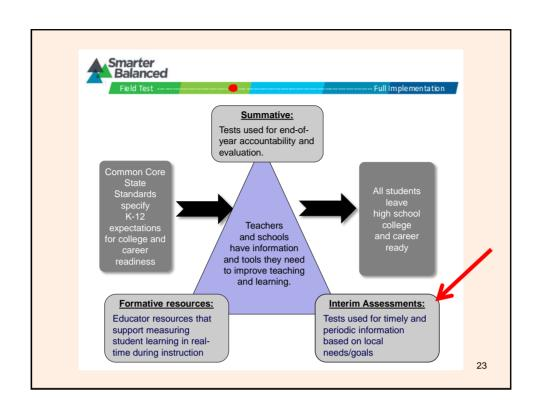
- The public Web site will provide state-, county-, LEA-, and school-level reports by student groups.
- CDE will post the final accountability data in early October and information will be updated in TOMS.



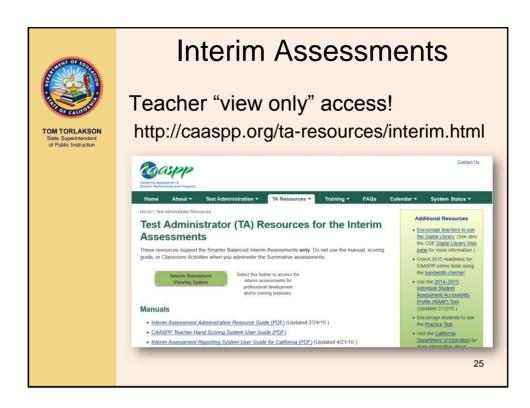
Key Talking Points


- The CCSS and Smarter Balanced represent a comprehensive plan for student success in college and careers
- This new testing system is designed to help teachers
- Resetting the system; this year is a new baseline for student achievement
- Patience and persistence: adjustments will always be needed to ensure high quality teaching and learning





THE COLUMN THE PARTY OF THE PAR	Interim Assessment Use		
TOM TORLAKSON State Superintendent	Interim Comprehensive Assessments	Number Completed	
of Public Instruction	English Language Arts/Literacy	270,999	
	Mathematics	300,107	
	Interim Assessment Blocks	Number Completed	
	English Language Arts/Literacy	315,648	
	Mathematics	340,848	
		24	

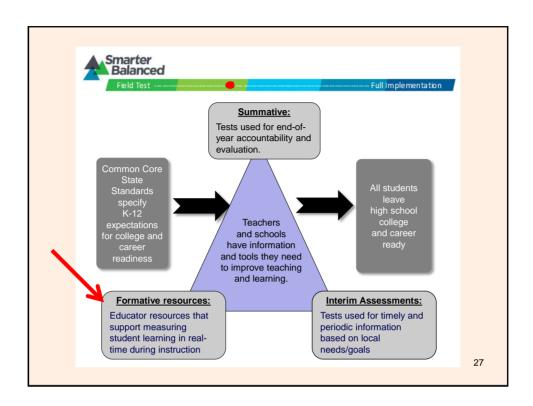





Local Scoring of Interim Assessments

Training guides and exemplars have been provided to LEAs to support local scoring:


- √ Scoring calibration
- √ Teacher professional development





Digital Library


- On-line collection of resources:
 - Aligned with the Common Core State Standards
 - Contributed by educators for educators
 - Vetted by a national network of educators against a set of quality criteria
- Supports implementation of the formative assessment process
- Incorporates collaboration features



Formative Assessment

Formative assessment is a deliberate process used by teachers and students during instruction that provides actionable feedback that is used to adjust ongoing teaching and learning strategies to improve students' attainment of curricular learning targets/goals.

29



Digital Library Example

- CBAL Resources
 - Using Learning Progressions to Formatively Assess Students' Ability to Analyze Arguments
 - Using a Learning Progression to Formatively Assess the Concept of Slope

Dames and Denogoles

The police increase alone hard at surface as 2007

This police increase alone hard at surface as 2007

This police increase alone hard at surface as 2007

This police increase alone hard at surface as 2007

This police increase alone from the policy through a 2007

This policy in policy alone alone from the policy through a 2007

This policy in policy alone alone from the policy through a 2007

This policy in policy alone alone from the policy through a 2007

This policy in policy alone alone from the policy through a 2007

This policy in policy alone alone from the policy through a 2007

This policy is policy alone alone from the policy through a 2007

This policy is policy alone alone from the policy through a 2007

This policy is policy alone alone from the policy through a 2007

This policy is policy alone alone from the policy through a 2007

This policy is policy alone alone from the policy through a 2007

This policy is policy alone alone from the policy through a 2007

This policy is policy alone alone from the policy through a 2007

This policy is policy alone alone from the policy through a 2007


This policy is policy alone alone from the policy through a 2007

This policy is policy alone alo

Questions?



31



For more information:

California Department of Education http://www.cde.ca.gov/ta/tg/ca/

California Technical Assistance Center http://caaspp.org